



RUHR UNIVERSITÄT BOCHUM

Enclosure-PUF

Tamper Proofing Commodity Hardware and other Applications

<u>Christian Zenger</u>^{1,2}, <u>Lars Steinschulte</u>^{1,2}, David Holin, Johannes Tobisch², Christof Paar² ¹PHYSEC GmbH ²Ruhr-Universität Bochum

hardwear.io 26.09.2019

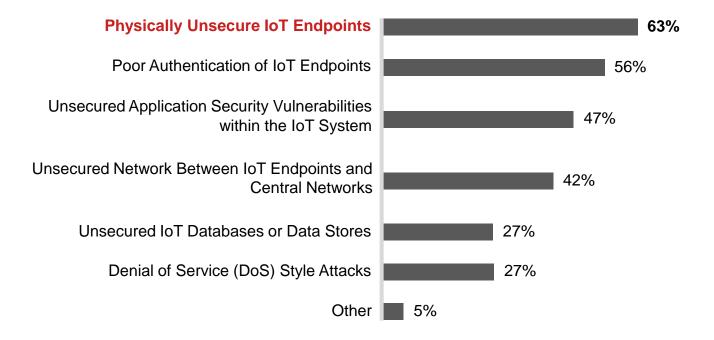
Hacker Hochburg Bochum – alias Security Valley





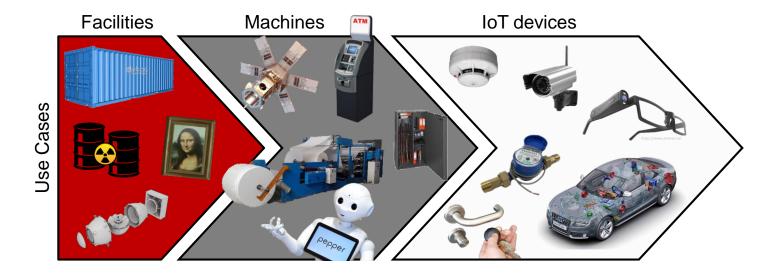
ucalyp from https://www.flaticon.com is licensed by Creative Commons ш à made lcons

Which of the following are the greatest IoT Security Concerns?





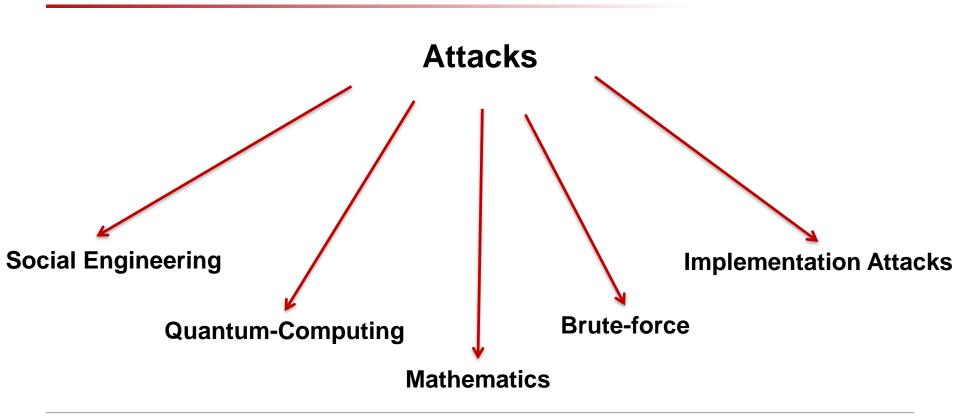
How to tamper protect systems from physical attacks?



Still an open question and topic of this talk.

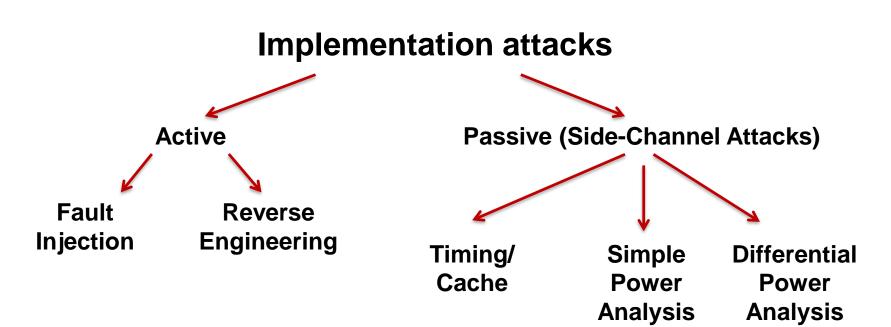


Classification of Cryptoanalysis





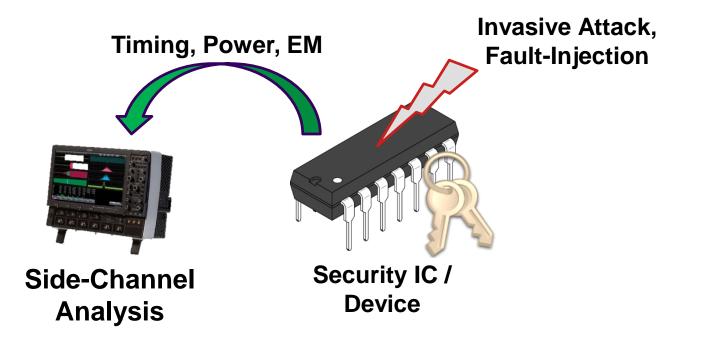
Classification of Implementation Attacks



Physical attacks are independent of mathematical security/proofs and work for almost every cipher.

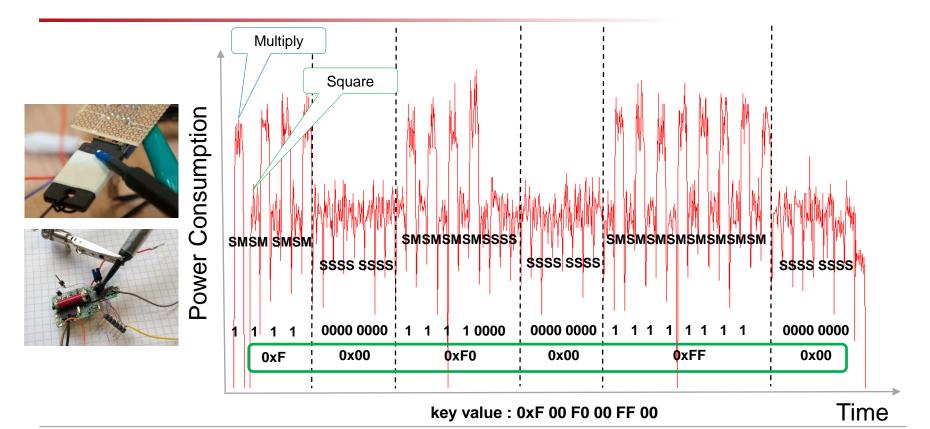


Implementation Attacks






Simple Power Analysis



PHYSEC security for things Semi-invasive FIA through systematic shooting with photons on circuits while the system is in operation






https://dblp.org/pers/hd/s/Schellenberg:Falk




Software and hardware reverse engineering



https://dblp.org/pers/hd/s/Schellenberg:Falk



Implementing a hardware Trojan on a High-Security USB-Stick



[1] Swierczynski et al., Interdiction in Practice – Hardware Trojan Against a High-Security USB Flash Drive, Journal of Cryptographic Engineering, Springer, 2016.



Implications of Physical Attacks on Sensitive Devices

- Physical access enables multiple attack vectors
 - Side-channel attacks
 - Manipulating and exchanging modules
 - Probing conductors and bus lines
 - Over-/undervoltage
 - Opening chips and advance reverse engineering
 - Environmental influence: Temperature, X-Ray etc.
- Leakage: Adversary observes physical output of the device
- Tampering: Adversary modifies internal state and interacts with tampered device



Defining Levels of Physical Integrity

- Four different approaches of Tamper Resilience exist:
 - Tamper Resistance: Tamper is made difficult
 - Tamper Evidence: Intrusion (attempts) must be evident
 - Tamper Detection: The user is notified about tamper attacks
 - Tamper Responsiveness: Countermeasures are engaged when tamper occurs
- NIST FIPS 140-2 defines four increasing levels of anti-tamper security
 - Level 4 is demanded for highly sensitive environments of the US Government
 - Any attack must be detected (micro-intrusion, environmental attacks etc.)
 - Breaches must zeroize all CSP
 - CSP must be separated from the main system (red/black area)
 - Complete tamper-detection and response envelope
- No public benchmarks of what attacks are to be detected exists to the best of our knowledge



Approaches for Tamper Resistance

- Most approaches are based on hardening the encasement of the Environment under Protection (EUP)
 - Proprietary tools are required ٠
 - EUP is potted in resin ٠
 - All unnecessary openings are removed ٠
 - Rivets are used for permanently closing latches •
- Approaches are widely used, cheap, and ineffective





Potting of electronic components [1]

Totally secure one way screw [2]

[1] https://www.sonderhoff.com/fileadmin/assets/images/Technologies/Vergiessen/HEADER_SLIDER_Vergiessen.jpg [2] https://manoffamily.com/how-to-remove-one-way-screws/



Approaches for Tamper Evidence

- Tamper Evidence aims to make tamper attempts visible upon inspection
- Most commonly used in cargo and consumables
 - Lead seal
 - Plastic tag
 - "Freshness" seals
- Also widely used, cheap, and ineffective [1]



Warranty seal being carefully removed to be re-applied later on [2]



Freshness-seal on Tylenol medicine [3]



Polypropylen cargo seal [4]


[1] DEFCON 19: Introduction to Tamper Evident Devices
[2] https://www.youtube.com/watch?v=KGcNS5g9ygg
[3] https://www.pbs.org/newshour/health/tylenol-murders-1982
[4] http://www.imcolabel.de/Polycheck-Plombe-blau



Approaches for Tamper Evidence and Unique Identifiers

- Tamper Evidence and Unique Identifiers
- Technologies for Nuclear Warhead Disarmament Verification





Reflective Particle Tag [5]



Laser based inspection of storage container [6]





Shine bright like a glitter nail polish

- 1. Cover all holes of a laptop with stickers
- 2. Cover sticker edges in nail polish
- 3. Make High Resolution Image of Glitter
- 4. Sign the image with you private key and upload the signature with the photo
- 5. Redo the photo if you want to check for tamper






https://mullvad.net/de/blog/2016/12/14/how-tamper-protect-laptop-nail-polish/

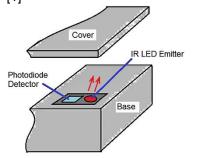


Approaches for Tamper Detection

- Tamper Detection methods aim to notify the user about intrusions
- Attacker is still able to conduct attack as no defence is activated
- Sensors are required:
 - Switches
 - Vibration sensors
 - Light sensors
 - Tamper detecting mashes
- No complex APIs are required
- False-Positives do not destroy CSP



Switches on a PCB for detecting tamper [1]



Photoelectric detection of case openings

[3]

[1] https://thomascannon.net/chip-and-pin/

[2] https://www.babbler.io/

security for things

[3] https://www.sensorsmag.com/components/how-to-implement-reliable-tamper-detection-a-standard-proximity-sensor-module



Digital seal for detecting openings of cargo containers through vibration sensors [2]

Approaches for Tamper Responsiveness

- Attack detecting sensors notify deletion circuit about Tamper
 - False Positives are catastrophic
 - Trying to tamper with the system destroys any valuable information
- Issue: All approaches need constant power (battery) and leave blind spots, e.g., drilling new openings
- State of the Art:
 - Tamper detecting meshes are continuously measured
 - Rupture in mesh leads to zeroization







HP Atalla Cryptographic Subsystem

https://www-03.ibm.com/security/cryptocards/pciecc/overview.shtml Immler et al., B-TREPID Batteryless Tamper-Resistant Envelope, HOST 2018



Issues with current solutions

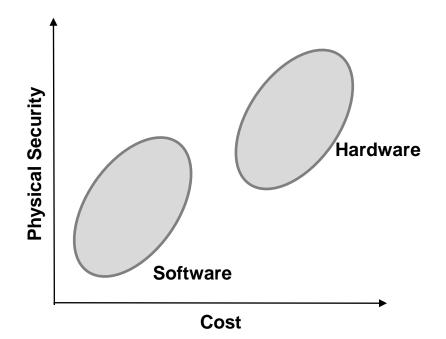
- FIPS 140-2 Level 4 is a hard to reach certification
 - Only three modules (all HSM) worldwide are currently certified [1]
 - Fourteen modules have reached FIPS 140-2 Level 4 overall
- Constant need for power is troublesome
 - What happens when the battery runs empty?
- No OTS solution is currently available to the best of our knowledge
- Retrofitting existing machines is extremely hard to do (ATM, Server Units, IoT-devices, etc.)
- Current approaches cannot protect complete systems

[1] https://csrc.nist.gov/Projects/Cryptographic-Module-Validation-Program/Validated-Modules/Search



How are security parameters secured in chips or on PCB level?

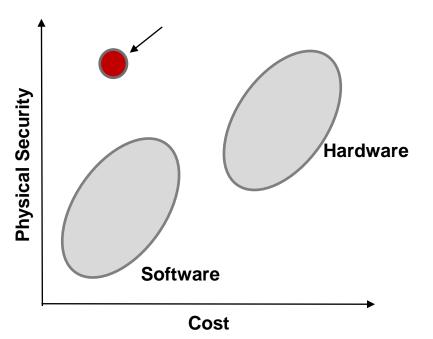
- Software
 - Copyright notice and watermarking
 - Obfuscation
 - Proof-Carrying Code
 - Custom OS
 - Secret shares (online)
- Hardware
 - No security features at all
 - Write once read many memory
 - Proprietary code read out protection
 - Tamper-resistant packaging





How are security parameters secured in chips or on PCB level?


- Software
 - Copyright notice and watermarking
 - Obfuscation
 - Proof-Carrying Code
 - Custom OS
 - Secret shares (online)
- Hardware
 - No security features at all
 - Write once read many memory
 - Proprietary code read out protection
 - Tamper-resistant packaging
 - Physical Unclonable Functions





Physical Disorder based Security

The small-scale structure of almost any mesoscopic and macroscopic object is not perfectly smooth – but random, imperfect, unique, or physically disordered



Paper

Crimson Clover


Silicon-aluminum substrate

[1] W. Clarkson, T. Weyrich, A. Finkelstein, N. Heninger, J.A. Halderman, E.W. Felten: Fingerprinting Blank Paper Using Commodity Scanners. IEEE S&P 2009. [2] A. Sharma, L. Subramanian, E.A. Brewer: PaperSpeckle: microscopic fingerprinting of paper. ACM CCS 2011. [3] C. Jaeger, M. Algasinger, U. Rührmair, G. Csaba, M. Stutzmann: Random p-n-junctions for physical cryptography. Applied Physics Letters 96, 172103 (2010)



Security-Relevant Features of Disorder

- Physically disordered systems are very hard to duplicate or "clone"
 - Even for their original manufacturer...
 - The technology for perfect duplication in 3D simply does not exist yet...
 - Ultimate security level: "Technological security" against cloning
- Physical disorder is usually quite unwanted but can we exploit it constructively, too?



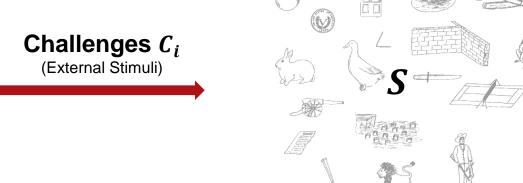
H. A Smarttet al. Noncontact handheld reader for reflective particle tags. Technical report, Sandia National Lab., Albuquerque, NM (United States), 2014.



Physical Disorder based Security Example

PUF (Physically Unclonable Function)

Disordered, unclonable, physical system S



Response R_i

(Function of the challenge C_i and The specific disorder S)

(C_i, R_i) Challenge Response Pair (CRP)

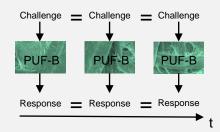
Properties:

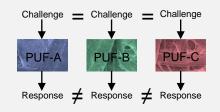
- Easy to evaluate but hard to predict
- Easy to manufacture but hard to duplicate

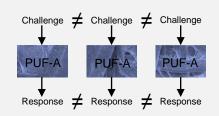


Physically Unclonable Function

- Like a fingerprint, the PUF is an individual characteristic, which is bound to a physical object
- PUF properties
 - Robustness: how much two responses of the same PUF differ.
 - Unclonability:
 - Physical unclonability: The PUF can not be changed anymore and with a suitable design of the production process the probability of two identically PUFs disappears.
 - Mathematical unclonability: Attacker uses machine learning techniques (weapon of choice) which predicts PUF-behavior on unknown CRPs.
 - Unpredictability:
 - A PUF response to a challenge should be hard to predict if the responses of other PUFs to this challenge are known.
 - A PUF response should be hard to predict if a fixed number of PUF responses of the same PUF is already known
 - **Tamper-Evidence**: the PUF reacts to invasive manipulations (the response is no longer accepted)
- PUFs are (at least in theory!) a universal cryptographic primitive!







Algorithmic Tamper Proof (ATP)

- In [1], the authors examine the key storage from an algorithmic perspective, introduce the term Algorithmic Tamper Proof (ATP) and show that this can only be achieved with a device that has the following properties:
 - (E1) it has hardware from which an attacker cannot read information (readout secure storage), ٠
 - (E2) it has the ability to destroy data (self-destruction) and
 - (E3) it has hardware that contains data that cannot be changed unnoticed by an opponent (tamper-proof hardware).

* The author focus on the security of smartcards. However, the underlying security principles can be applied for any use case. [1] Gennaro, Rosario, et al. "Algorithmic tamper-proof (ATP) security: Theoretical foundations for security against hardware tampering." Theory of Cryptography Conference. Springer, Berlin, Heidelberg, 2004









Algorithmic Tamper Proof (ATP)

- The key can only be recovered from inside and if the integrity of the environment has not been violated
 - readout secure storage (E1) and
 - self-destruction (E2).

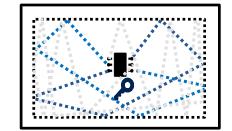


- The key can be used to encrypt stored data integrity-protected within the device
 - data that cannot be changed unnoticed (E3).

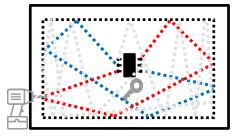


- No digital keys, no trusted HW
- No need for attack detecting circuit or data deleting circuit (no battery).
- Retrofitting of commodity hardware

Initially: Devices extract key from physical disorder




Later: Keys proof integrity of the entire system







Interesting new approach: Cover with Tamper-Resistance

- Coating PUF [1]
 - **3bit per sensor**, 30 sensors overall = 90 bit of randomness







- Tamper-resistance PUF cover [2]
 - 5.5 bit per sensor, 128 sensors = 704 bit

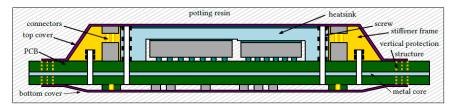


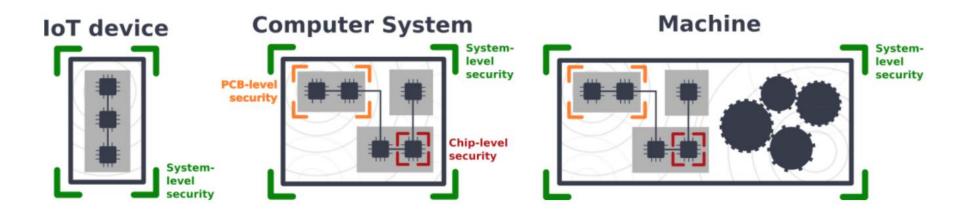
Figure 4: Packaging concept of a device enclosed by the proposed cover.





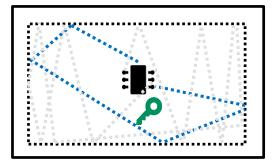
How to extend Physical Integrity Assessment to the System Level?

Multiple-chip embedded systems are most commonly represented.





Devices extract key from physical disorder



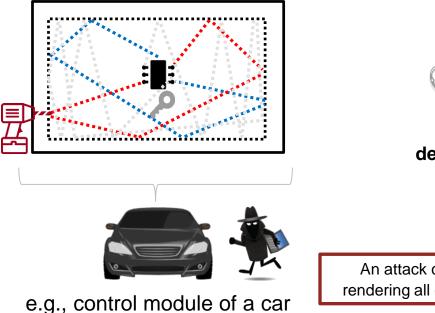




e.g., control module of a car

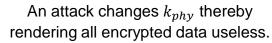


Devices extract key from physical disorder





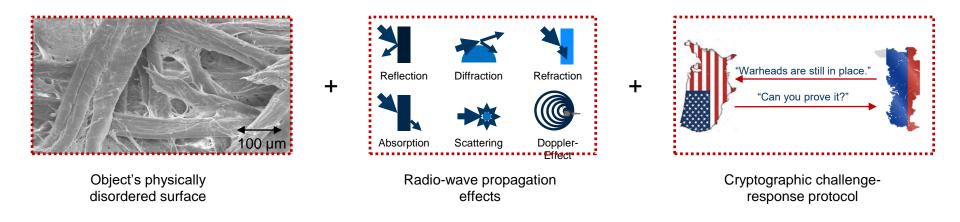
Key destroyed





Our Key Idea:

 Making physically disordered systems (random, unique, unclonable) machine-readable by measuring their corresponding electromagnetic fingerprint...

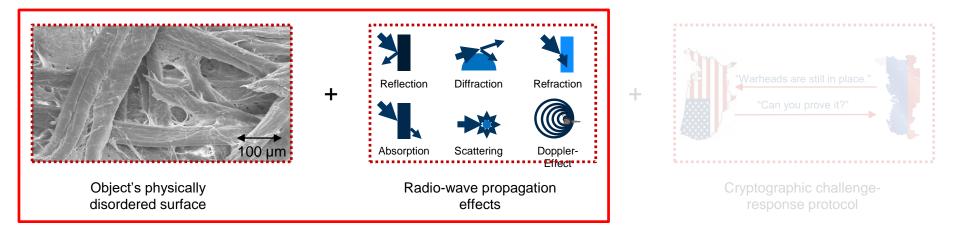


• ...to prove physical statements remotely without using classical tamper-resistant hardware and cryptographic keys.



Our Key Idea:

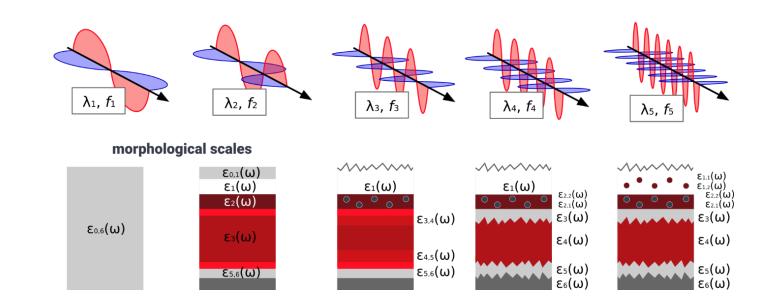
 Making physically disordered systems (random, unique, unclonable) machine-readable by measuring their corresponding electromagnetic fingerprint...



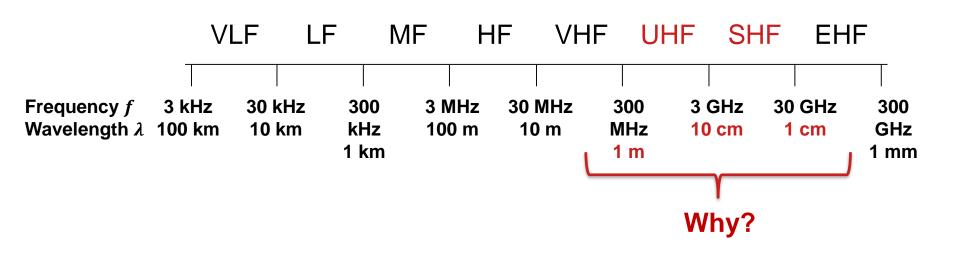
• ...to prove physical statements remotely without using classical tamper-resistant hardware and cryptographic keys.



Categorization of the Multi-scale Surface Model

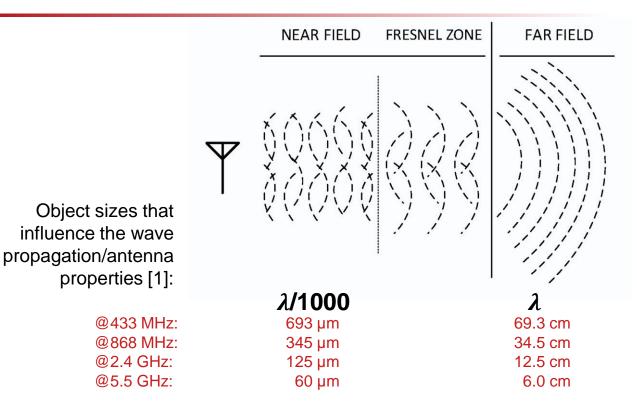








Using the Near-Field to Increase the Security Sensitivity




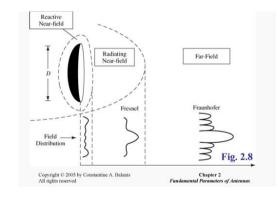
[1] Gerald DeJean and Darko Kirovski. 2007. RF-DNA: Radio-Frequency Certificates of Authenticity. CHES 2007, Vienna, Proceedings. 346–363.



Near-Field

- Reactive near-field
 - In the reactive near-field, the relationship between the strength of the electric and magnetic fields is often too complex to predict.
 - Either filed component may dominate at one point, ant the opposite relationship dominate at a point only a short distance away
 - · Phase of electric and magnetic fields are nearly quadrature thus
 - Highly reactive wave impedance
 - · High content of non-propagating stored energy near antenna
- Radiating near-field
 - Fields are predominantly in phase
 - Fields do not yet display a spherical wave front: thus a pattern varies with distance
 - · These are regions where near-field measurements are made

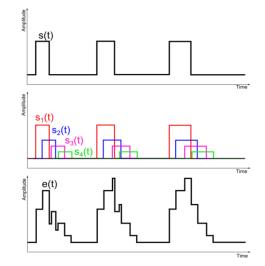


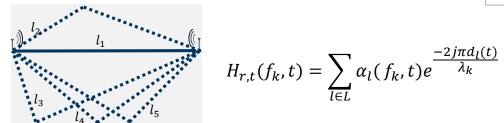




How to measure the influence of the environment to the signal?

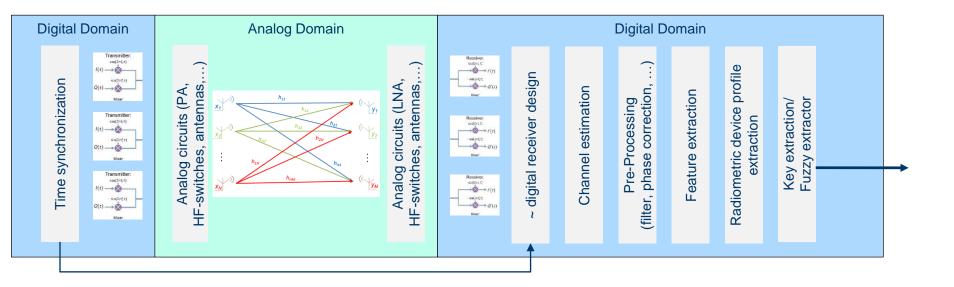
- Channel Impulse Response (CIR)
 - Is capable to fully characterize the individual paths (including the sum of all multipath components according to the tapped-delay-line model)
 - e(t)=s(t)*h(t)
- Channel State Information (CSI)
 - Using CSI, a PHY-layer is able to discriminate multipath characteristics, and thus holds the potential for better equalization of the receiver and transmitter filters





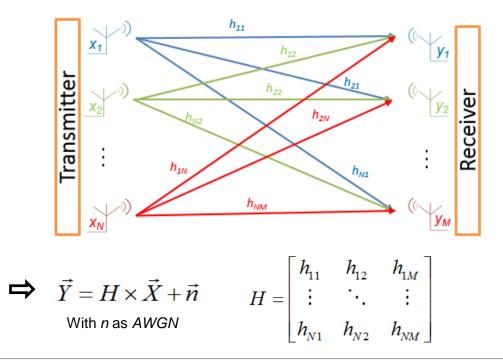


How to measure the influence of the environment to the signal? (2)



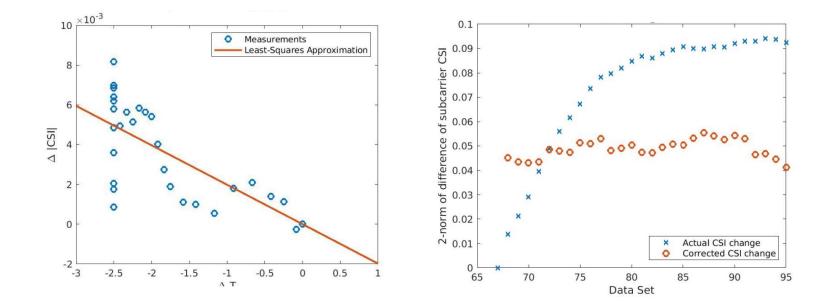


How to measure the influence of the environment to the signal? (3)





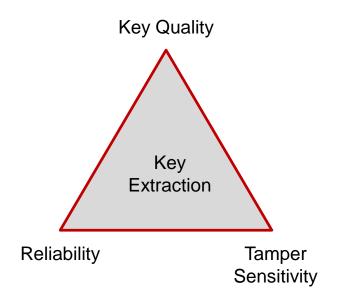
Temperature Correction (Example)





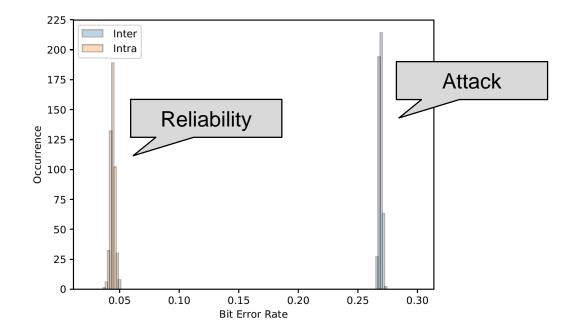
Design Requirement for Fingerprints

- Key Quality
 - The generated key must be highly random
 - >= 128 bit need to be extracted
- Reliability
 - The system must work under all circumstances
 - Legitimate Influences must not result in False-Positives
- Sensitivity
 - · Even miniscule attacks shall be detected



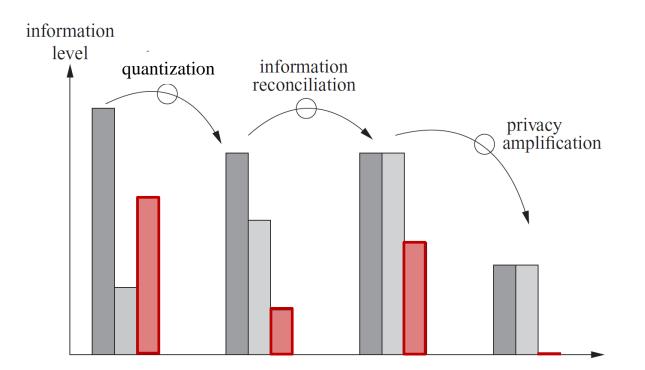


Reliability vs. Tamper Sensitivity



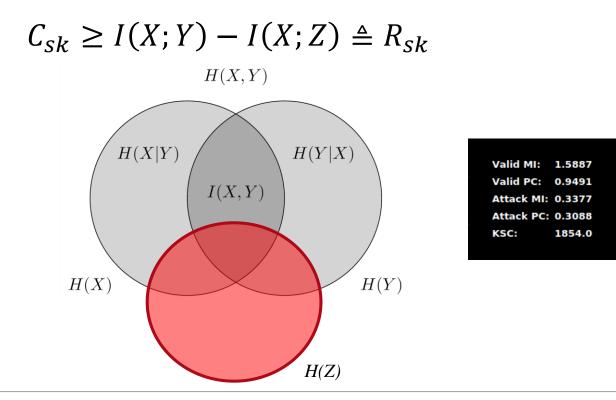


Evolution of information during the phases of a sequential key-generation strategy





Secret Key Capacity







Testbed Example 1: Low-Cost Proof of Concept Demonstrator using a Lunch Box and Radio-Chips

 Radio-enabled commodity hardware (with at least two transmitter)



 Enclosure which is not perfectly smooth – but random, imperfect, unique, or physically disordered







Testbed Example 2: 19" Server Rack

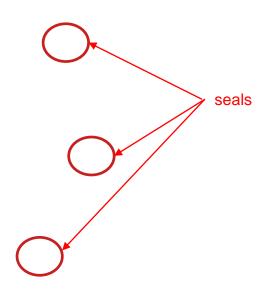
Unfortunately we cannot present our real-world 19" appliances





Testbed Example 3: Smart Meter

- Attack vectors of a smart meter:
 - Communication unit (upper part)
 - Meter
 - Connection terminals ←





Testbed Example 4: Bank Statement Printer

Couper mesh for additional protection material






Testbed Example 5: ATM



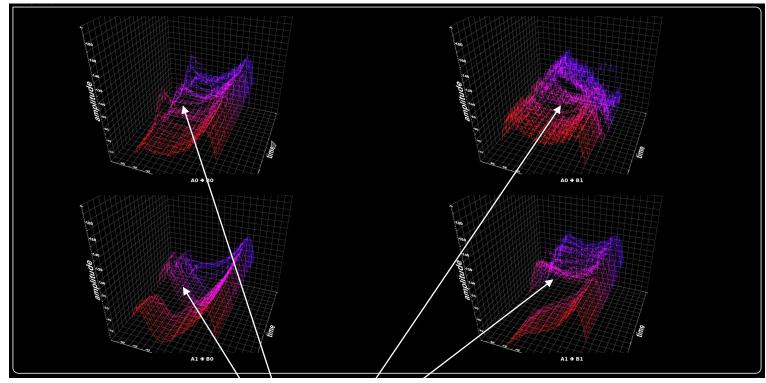


Testbed Example 5: ATM





3D CSI Visualization

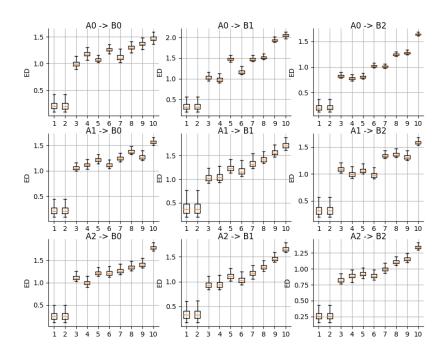


Needle penetration and retraction

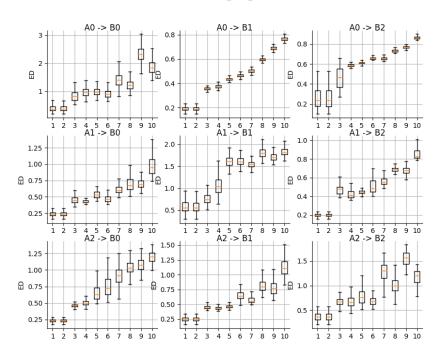


Evaluation results ~60µm² to ~1 cm² environmental changes

AllChannels_Ping_Amplitude



AllChannels Ping Phase



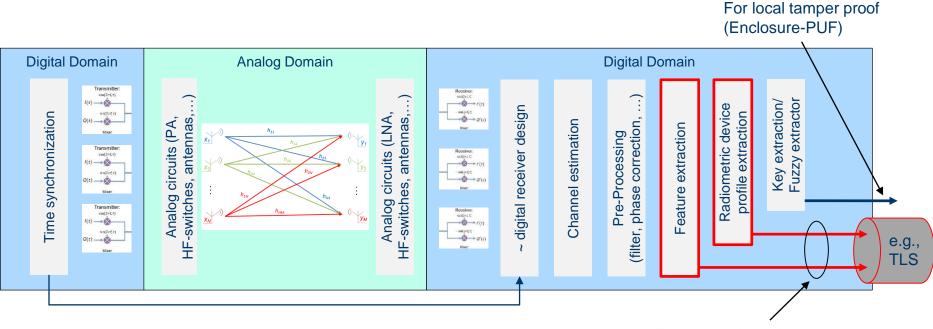


Questions during the development

- How do we deal with internal time-variant behaviours?
 - Based on cyclo-stationary processes, e.g., fan, HDDs, of a server.
 - Based on complex technical processes and equipment, e.g., the internal logbook printer of an ATM.
- How do we deal with external influences?
 - People moving around
 - Devices within the environment
 - Mechanical shocks on the device
- What about Electromagnetic Compatibility (EMC)?
- Unlike an ATP, the integrity of a complex real-world device is not easy to boil down to a binary decision.
 - Machine learning techniques for classification and anomaly detection



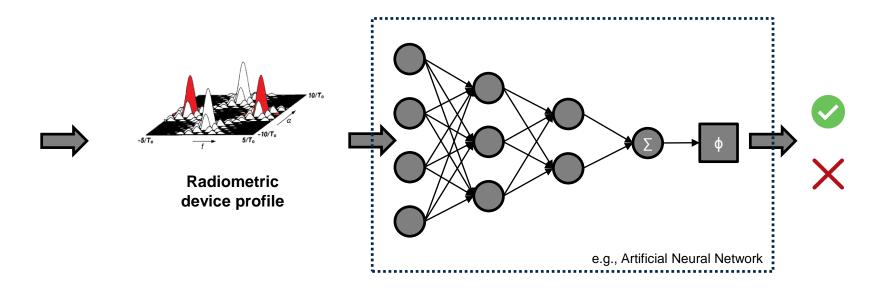
How to measure the influence of the environment to the signal? (2)



For remote integrity assessment



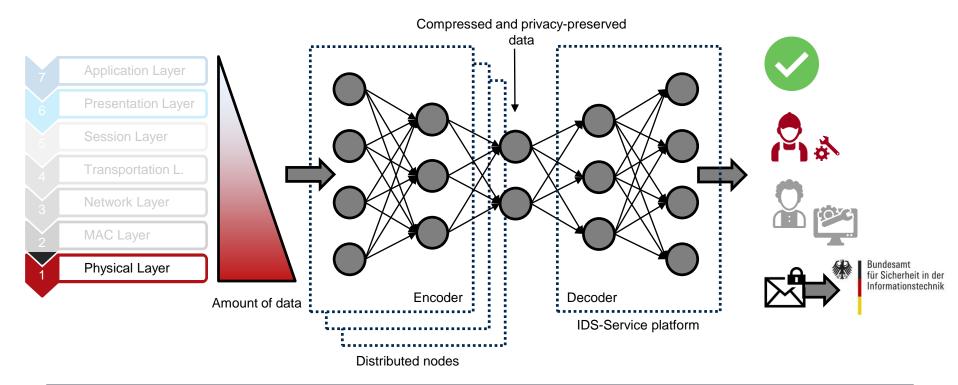
Classification of Physical-Layer Information using Machine Learning



Verifying the authenticity, integrity, and other **physical statements** of a complex system.

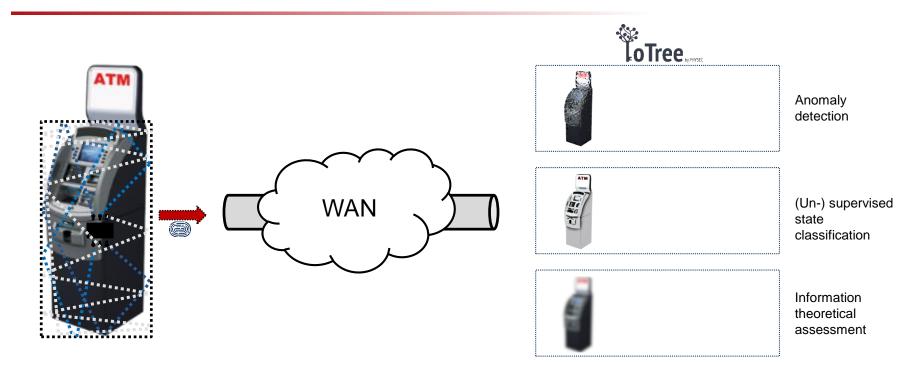


Physical-Layer Information for Managed Security Solutions



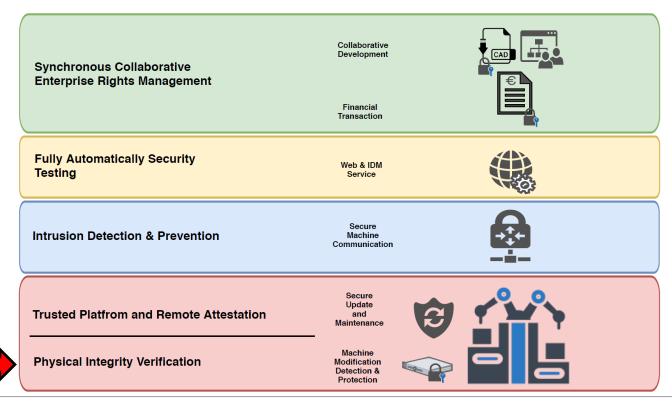


Physical Integrity Assessment





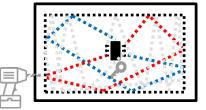
PHYSEC in an Overall Security Concept





Summary

- Physical access enables tampering and leakage
- System-level tamper-protection (or integrity assessment) for commodity hardware is a need
- We presented a solution called Enclosure-PUF that:
 - Is based on standard hardware and cheap enclosure
 - Can be deployed on systems (extends IC/PCB-security)
 - Fulfils an ATP
 - Provides physical state assessment of complex systems














We are looking for cooperations





Many thanks for your attention! Questions?

... or maybe later: christian.zenger@physec.de

https://www.physec.de

